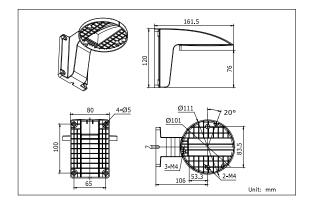
WM110

Wall mount for indoor cameras

Features:

- Good toughness and strength
- Beautiful design with wire outlet hole
- Coordination with small and nice appearance

Dimension:



HIKVISION

Order model:

WM110 (was DS-1258ZJ)

Parameters

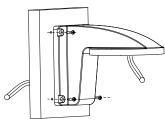
Model	WM110
Parameters	Indoor wall mount
Color	Hik white
Feature	Suitable for mini dome or dome camera DS-2CD21x2-I
Material	ABS+PC
Dimension	111×120×161.5mm()
Weight	200g

Notice:

- Pay attention to the application range when select bracket
- Pay attention to the color matching when select bracket
- The bracket should be installed on flat wall
- The wall must be capable of supporting more than 3 times the total load of the camera and the mount.
- The maximum load capacity of the mount is 2.0KG

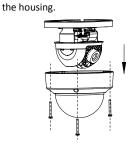
Installation steps:

 Select suitable wall to install the bracket and wire.



Notice: "A" stands for the lock screw

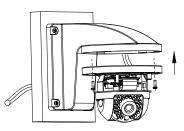
② Adjust the angle through the 3-axis adjustment structure.



6 Loosen the tightening screw and take down

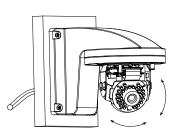
(6) Install the dome core to the gang box,

wire and lock the screw.

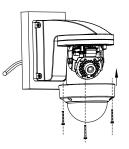


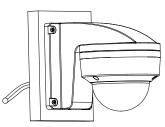
(6) Install the housing and lock the screws.

⑦Finish the installation.



Remark: Appearance of Installation steps is for reference only





杭州海康威视数字技术股份有限公司 Hangzhou Hikvision Digital Technology Co., Ltd. 公司总部;杭州市滨江区 客服热线: 400-700-55 www.bikvision.com

公司总部,杭州市滨江区东流路 700 号(310052) 客服热线,400-700-5998 www.hikvision.com 科技呵护未来 —(First Choice for Security Professionals)—